Strategic Plan Data Dashboard



Charlottesville City Schools Data Dashboard History: A Timeline

2020

Superintendent Charge

Former Superintendent charged the division equity committee to determine a Data Dashboard Recommendation of up to 10 data points and/or metrics for Charlottesville City Schools.

Spring **2021**

Data Points Recommended

The committee presented dashboard recommendations to the Superintendent.

Fall 2021

Inclusive **Excellence**

The committee presented the <u>Inclusive</u> Excellence Framework.

Spring 2023

Strategic Plan


In February, 2023 CCS began creating its new 5 year strategic plan and consulted with Insight Group to complete the project along with creating a dashboard shell.

Spring 2024

Dashboard Shell Created

Insight finalized the dashboard shell, CCS will continue implementation of public-facing roll-out

Previously Recommended Data Metrics/Priority Areas

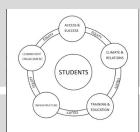


Links to School Quality
Profile data under the
appropriate equity
goal

Teacher
Recruitment/Hiring/Re
tention data and
experiences

Teacher Climate Survey and focus group feedback Equity Trainings and Professional Learning planning and exit data School Climate Survey
(including student
connectedness) and
student focus group
feedback


Inclusive Excellence Framework





Strategic Plan- Priorities and Targets













Targets	Measurements
Target 1: All schools and the division will demonstrate annual improvement on implementation of Sered supports.	Achievement/growth data by groups Multi-tiered systems of supports data Tiered Fidelity Inventory data
Target 2: All schools will demonstrate improvement on students' Social Emotional Learning data.	DESSA Data Reffanklid Data Number of school mental health workers, counselors, and Care and Safety Assistants
Target 3: Schools will demonstrate annual progress toward serving meals that are healthy, locally sourced, and well received by students.	Governor's Scorecard on Nutration and Physical Activity Local purchases tracked by Cuttivete # of schools eligible for firee student meels # of schools participating in meel programs # of schools with student or staff nutrition committees.
Target 4: Increase percentage of schools that meet the standards of the Governor's Scorecard on Nutrition and Physical Activity.	Governor's Scorecard on Nutrition and Physical Activity Fitnessgram assessment Number of fitness program offerings
Target S: Establish baseline and increase family/student engagement.	Family and community engagement survey data Family attendence at academic and social school-related events. PTO membership at each school ParentSquare engagement metrics
Target 6: Maintain strong community partnerships across the division.	 Community Partnership Survey Data Feedback from volunteers and associated data (hours served, etc.)
Target 7: Decrease chronic absenteeism to 15% or less for all students.	Daily student attendance rates Chronic absenteeism rates School Culture and Climate survey data
Target 8: Annual improvements on school climate and notated safety data using state data as benchmarks.	Discipline data (including disaggregated by racial) Possive Behavior Interventions and Supports data Threat assessment data State climate survey data State climate survey data Percorrage trained in anti-bass and diseases
Target 9: 100% completion of annually designated safety projects on school campuses.	 % schools with completed cemera updates % schools with exterior and interior access control systems and security enhancements.







A look into the dashboard... A complete story



2023-2028 Strategic Plan Dashboard

At CCS, our vision is that we will be a community of hope, growth and learning where barriers are eliminated and possibilities are limitless. Our mission states that we are an interconnected, equity-focused school community committed to providing the skills and knowledge needed for lifelong learning, engaged citizenship, and personal fulfillment.

The strategic plan dashboard is an online platform that will provide information on where we stand as a community.

Learn More about our Strategic Plan>

Priority Area 1: Increase Academic Achievement

Priority Area 3: Support Our Staff

Priority Area 2: Provide a Culture of Safety, Wellness, and Belonging

Priority Area 4: Ensure Effective and Efficient Operations

- Equity Overview (recommendation from '21 Equity Committee)
- Data Points/Visual Graphs
- PDF's/Attachments (Example: PL Catalog)
- Links to additional websites (Example: School Quality Profile; Governor's Scorecard on Nutrition and Physical Activity)



Next Steps...

- Gather final feedback
- Continue to build out the dashboard shell
- Continue to build out the webpage
- Entire webpage designed/completed by 5/31



Discussion

